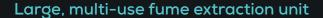
# 5000i



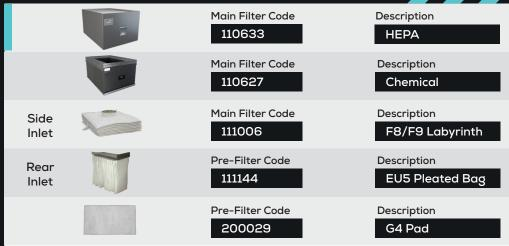




## **Description & features**

- Clear & informative graphic display
- Highest grade HEPA and carbon technology
- Automatic electronic flow control maintains a constant extraction rate even as the filter blocks
- Gas and particle sensors to warn the operator
- Adjustable airflow

#### **Filters**



### **Specifications**

		3 phase supply	
Voltage		220v	400v
Side Entry	Volume Part No.	0LX5551D	OLX5550D
	Vacuum Part No.	044251D	044250D
Rear Entry	Volume Part No.	Not Applicable	0LX5549D
	Vacuum Part No.	044265D	044261D
Wattage		7.5kW	
Frequency		50Hz / 60Hz	
Cabinet Height		1804mm	
Cabinet Width		1250mm	
Cabinet Depth		892mm	
Cabinet Weight		400kg	
Sound Levels		<60dBa	

**Machine Supplied With** 

• 2 x Main Filter • 1 or 2 x Pre-filter • 1 x 4.5m x Fixed Power Cable (No Plug) • 1 x Manual

### Large, multi-use fume extraction unit

110624

**Main filter** 

Connection kits

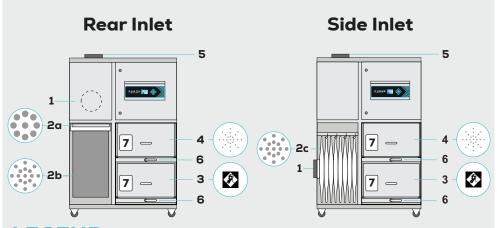
Code Description

Chemical

Hose End Diameter Hose Length Diameter

200mm 1.0m 200mm

**Technical** 



#### **LEGEND:**

- 1. Air inlet 200mm safe seal
- 2a. Pre-filter pad
- 2b. Pre-filter pleated bag
- 2c. Pre-filter labyrinth bag
- 3. Main filter (carbon location)
- 4. Main filter (HEPA location)
- 5. Clean air returned to the workplace
- 6. Filter locking handles
- 7. Filter indentification labels

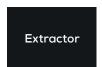
Interfacing

Interfacing can remotely start the Purex machine when the connected machine starts.

Interfacing can also warn the connected machine when the Purex machine is in alarm.

Your Machine 10011010

10011010



Take a look through our Interfacing Guide to see our extensive range of options